
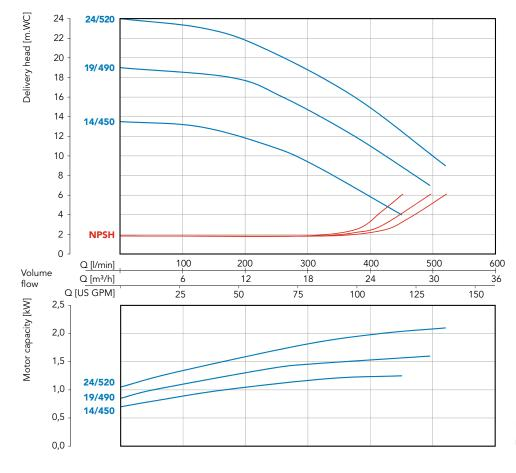
MM type 4



- Without shaft seal
- Robust and casted casing
- CARTRIDGE UNIT for fast and easy maintenance
- Temperature up to 190°C (higher temperatures are possible)
- Close coupled, single stage, back-pullout-design
- Universal DIN/ANSI connection
- Suction port DN 50, discharge port DN 40

Characteristic curve



Determined with water of 20°C; measured values ± 10%

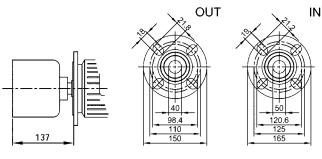


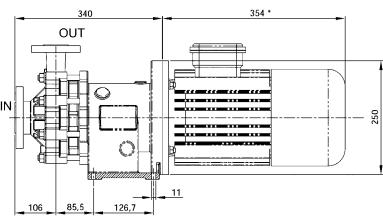
Technical data MM type 4

Size	14/450		19/490		24/520	
Material	Stainless Steel 1.4401 (AISI 316)					
Max. delivery head in [m.WC] at 50 Hz	14		19		24	
Max. volume flow in [l/min] at 50 Hz	450		490		520	
Max. density in [g/cm³] at 50 Hz *	2.4	3.2	1.8	2.5	1.4	1.9
Motor capacity in [kW]	3	4	3	4	3	4
Current rating (400 V, 50 Hz) in [A] **	5.6	7.3	5.6	7.3	5.6	7.6
Rated speed in [rpm] at 50 Hz	3000					
Suction port	DN 50					
Discharge port	DN 40					
Voltage in [V] ***	230/400 three-phase AC					
Protection class	IP 55					
Max. flow velocity in [m/s]	suction side = 1 / discharge side = 3					
Max. system pressure in [bar]	25/optional 50					
Max. temperature in [°C]	190/optional up to 300					

^{*} approx. at max. volume flow (higher density possible when flow rate is reduced) ** depends on motor supplier

Dimensions in [mm]





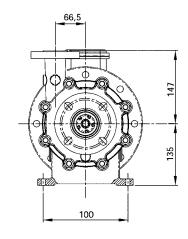


Materials

You will find all materials available and their characteristics on page 4.

Accessories

such as RPR control and frequency converters see pages 16.



 $Motor\ dimensions\ may\ differ\ according\ to\ manufacture.$

^{***} other voltages on request